# **DISTRICT 43 SMALL BUSINESS UPDATE**



# January 2023

District 43 DBE, SB, and DVBE Participation at a glance:

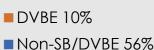
# FEDERAL MAJOR CONSTRUCTION CONTRACTS TOTAL \$0

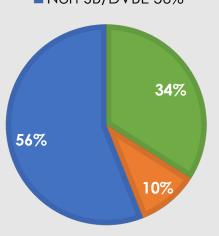
■ DBE 0% ■ Non-DBE 0%

0%

# PROCUREMENT TOTAL \$44,301,892

■ SB 34%





#### **ONGOING CONSTRUCTION CONTRACTS**

District **43** has **0** ongoing construction contracts, valued at **\$0** as of January 3, 2023.

## **FEDERALLY-FUNDED CONTRACTS:**

#### MAJOR CONSTRUCTION

District 43 federally-funded major construction contracts for Federal Fiscal YTD: October 1, 2022 to January 31, 2023:

Awarded contracts: **0**, totaling **\$0** Total DBE commitment: **\$0** (**0%**)

## **ARCHITECTURAL AND ENGINEERING (A&E)**

District 43 federally-funded A&E contracts for Federal Fiscal

YTD: October 1, 2022 to Current:

Awarded contracts: **0**, totaling **\$0** Total DBE commitment: **\$0** (**0%**)

## STATE-FUNDED CONTRACTS AND PROCUREMENT:

Contracting and procurement awards for 4<sup>th</sup> Quarter State fiscal year has reached a total of **\$44,301,892** 

Small Business (SB) participation 34%

Disabled Veteran Business Enterprise (DVBE) participation 10%

Contracts — total awarded: \$44,232,196

SB participation: \$15,055,518 (**34%**)

DVBE participation: \$4,559,318 (**10%**)

Procurement — total awarded: \$69,696

SB participation: \$78 (**0%**)

DVBE participation: \$0 (**0%**)

# **DISTRICT 59 SMALL BUSINESS UPDATE**

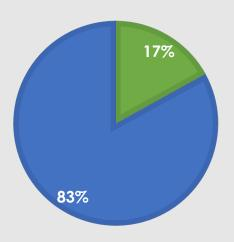


## **March 2023**

District 59 DBE, SB, and DVBE Participation at a glance:

FEDERAL MAJOR CONSTRUCTION CONTRACTS TOTAL \$14,300,00

■ DBE 17% ■ Non-DBE 83%

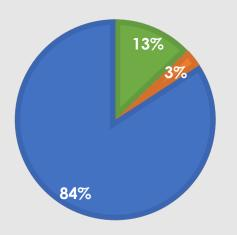


# PROCUREMENT TOTAL \$15,579,241

■SB 13%

■ DVBE 3%

■ Non-SB/DVBE 85%



#### ONGOING CONSTRUCTION CONTRACTS

District **59** has **0** ongoing construction contracts, valued at **\$0** as of January 3, 2023.

## **FEDERALLY-FUNDED CONTRACTS:**

#### MAJOR CONSTRUCTION

District 59 federally-funded major construction contracts for Federal Fiscal YTD: October 1, 2022 to January 31, 2023:

Awarded contracts: 1, totaling \$14,300,000

Total DBE commitment: \$2,431,000 (17%)

## **ARCHITECTURAL AND ENGINEERING (A&E)**

District **59** federally-funded A&E contracts for Federal Fiscal

YTD: October 1, 2022 to Current:

Awarded contracts: 5 totaling \$78,020,000

Total DBE commitment: \$14,159,400(18%)

## STATE-FUNDED CONTRACTS AND PROCUREMENT:

Contracting and procurement awards for 4<sup>th</sup> Quarter State fiscal year has reached a total of \$15,579,241.

Small Business (SB) participation 13%

Disabled Veteran Business Enterprise (DVBE) participation 3%

Contracts — total awarded: \$8,551,720

SB participation: \$1,605,697 (**19%**)

DVBE participation: \$421,763 (**5%**)

**Procurement** — total awarded: \$7,045,520

SB participation: \$340,468 (**5%**)

DVBE participation: \$5,818 (**0%**)